Shelley 874.124.v6 GR (1/11/2023)

©2017-2023 Art Form Architecture, Inc., all rights reserved. You may not build this design without purchasing a license, even if you make changes. This design may have geographic restrictions.



603-431-9559



Dear Builders and Home Buyers,

In addition to our Terms and Conditions (the "Terms"), please be aware of the following:

This design may not yet have Construction Drawings (as defined in the Terms), and is, therefore, only available as a Design Drawing (as defined in the Terms and together with Construction Drawings, "Drawings'). It is possible that during the conversion of a Design Drawing to a final Construction Drawing, changes may be necessary including, but not limited to, dimensional changes. Please see Plan Data Explained on www.artform.us to understand room sizes, dimensions and other data provided. We are not responsible for typographical errors.

Art Form Architecture ("Art Form") requires that our home designs be built substantially as designed. Art Form will not be obligated by or liable for use of this design with markups as part of any builder agreement. While we attempt to accommodate where possible and reasonable, and where the changes do not denigrate our design, any and all changes to Drawings must be approved in writing by Art Form. It is recommended that you have your Drawing updated by Art Form prior to attaching any Drawing to any builder agreement. Art Form shall not be responsible for the misuse of or unauthorized alterations to any of its Drawings.

Facade Changes:

• To maintain design integrity, we pay particular attention to features on the front facade, including but not limited to door surrounds, window casings, finished porch column sizes, and roof friezes. While we may allow builders to add their own flare to aesthetic elements, we don't allow our designs to be stripped of critical details. Any such alterations require the express written consent of Art Form.

• Increasing ceiling heights usually requires adjustments to window sizes and other exterior elements.

Floor plan layout and/or Structural Changes:

Structural changes always require the express written consent of Art Form

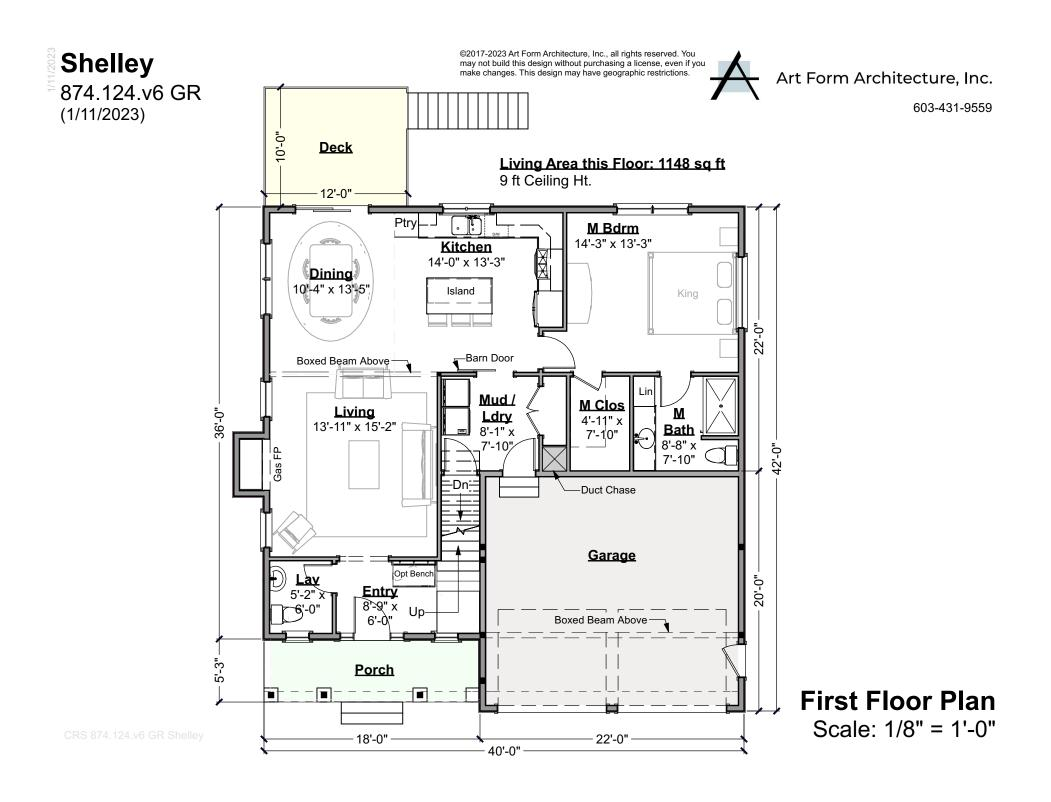
• If you wish to move or remove walls or structural elements (such as removal of posts, increases in house size, ceiling height changes, addition of dormers, etc), please do not assume it can be done without other additional changes (even if the builder or lumber yard says you can).

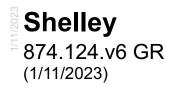




Art Form Architecture, Inc.








Living Area this Floor: 1364 sq ft



Art Form Architecture, Inc.

603-431-9559

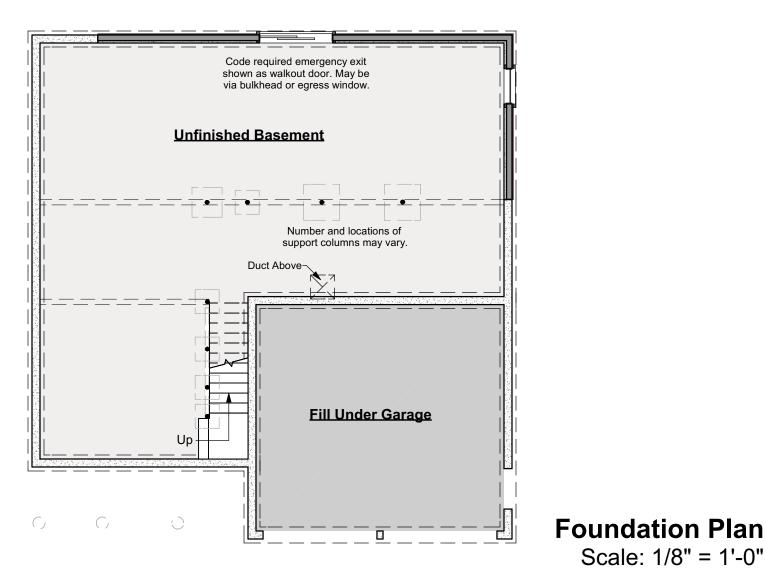
8 ft Ceiling Ht. Å 7) **Bedroom** 13'-11" x 13'-3" <u>M Bdrm</u> M Bath 16'-3" x 16'-10" 8'-1" x 8'-3" King <u>Clos</u> 8'-1" x 4'-8" Ţ Bath Hall 8'-6" x 8'-4" 13'-6" x 8'-8" M Clos M Clos 5'<u>-8</u>" x` 8'-1" x 4'-5" 4'-5" Lin Dn Queen Loft 14'-4" x <u>Closet</u> 8'-8" Bedroom 4'-8" x 16'-0" x 12'-10" 12'-10" Line of Porch Below-**Second Floor Plan** Line of Walls Below, typ.-Scale: 1/8" = 1'-0"





Art Form Architecture, Inc.

Scale: 1/8" = 1'-0"







603-431-9559



Front Elevation Scale: 1/8" = 1'-0"





603-431-9559



Right Elevation Scale: 1/8" = 1'-0"





Art Form Architecture, Inc.









Art Form Architecture, Inc.



